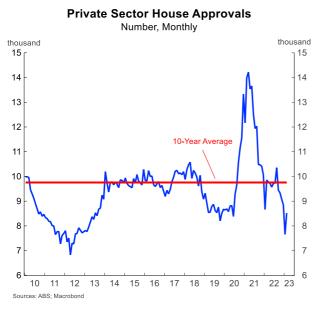


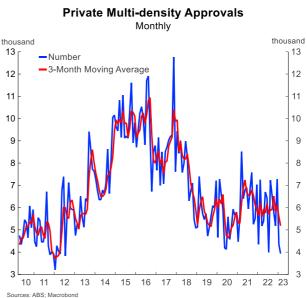
## **Data Snapshot**

Monday, 3 April 2023

# **Building Approvals** Approvals Bounce But Weakness Still Evident

- Building approvals increased in February following significant volatility over the holiday period. The number of approvals rose 4.0% in February, following a 27.1% plunge in January and a 14.3% surge in December. Looking through some of the volatility, approvals were 4.5% lower over the three months to February compared to the three months to January.
- Underlying weakness is still evident, and approvals are expected to remain subdued for some time. The number of approvals in February was at its lowest level in almost 11 years (excluding January) and down over 45% from the cycle peak in March 2021.
- Private sector house approvals (+11.3%) drove the monthly gain and rose for the first time in six months. This partly retraced the 13.5% drop in January. House approvals were higher across all states. However, despite the gain, the trend points to weakness. The three-month moving average remained deeply negative, falling by 10.2% over the three months to February.
- Private multi-density approvals (e.g. apartments and townhouses) dropped 9.5% in the month to their lowest level in almost 11 years. Approvals for multi-density dwellings have been highly volatile, falling by 45.7% over the year to February 2023.
- A strong pipeline of building work remains in place following the significant policy stimulus during the pandemic. However, building approvals (a leading indicator of future work) continue to point to a sharp slowdown on the horizon. This will add to existing housing challenges, as supply is unlikely to keep up with demand during a period of rapid population growth.





The number of dwellings approved rose 4.0% in February but was 31.1% lower in annual terms.

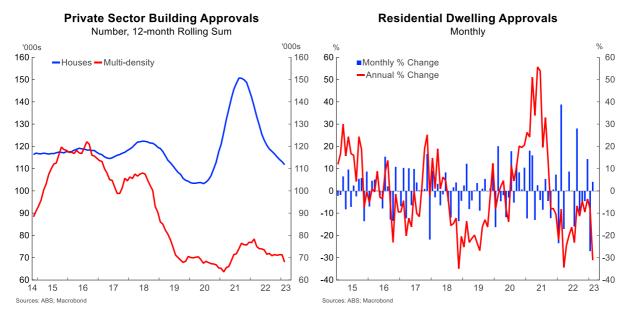
#### **Detached House Approvals**

Private sector house approvals rose 11.3% in February, to be 13.6% lower over the year. Approvals have fallen significantly following the policy-induced surge that occurred during the early part of the pandemic. Several factors have contributed, including the unwinding of stimulus measures, elevated costs and shortages of materials, higher labour costs, and increases in interest rates.

Despite the February jump, approvals were 40% down from the cycle peak in March 2021. Seasonal factors have played a role over recent months. However, looking through some of this volatility, the three-month moving average suggests that underlying weakness is continuing.

#### Multi-Density Approvals (i.e. apartments and townhouses)

Private multi-density approvals fell 9.5%, to be 45.7% lower over the year. This is typically a volatile segment, as has been the case over the holiday period. Looking through some of the volatility, the three-month moving average suggests that weakness remains evident, as approvals have fallen 11.2% over the three months to February, following a 14.1% fall over the three months to January.



#### By State

Private sector house approvals increased in every state in February. Multi-density dwelling approvals were volatile, with large increases recorded in South Australia and NSW.

Residential Building Approvals by State									
	Total			Private Sector Houses			Private Sector Other		
State	Number	Monthly Chg. %	Annual Chg. %	Number	Monthly	Annual Chg. %	Number	Monthly	Annual
					Chg. %		Number	Chg. %	Chg. %
NSW	3,000	14.0	-42.2	1,959	9.9	-22.0	1,027	26.2	-61.4
VIC	3,917	8.5	-45.0	2,857	10.3	-10.2	1,009	2.3	-64.2
QLD	3,083	-13.7	14.7	1,714	18.8	-4.2	1,321	-37.4	50.6
SA	1,090	28.5	-8.9	747	1.6	-3.7	302	169.6	-27.8
WA	978	-6.4	-22.2	887	2.4	-26.5	54	-50.5	1250.0
AUS	12,661	4.0	-31.1	8,520	11.3	-10.2	3,935	-9.5	-45.7

Jarek Kowcza, Senior Economist Ph: +61 481 476 436

### **Contact Listing**

Chief Economist Besa Deda dedab@banksa.com.au (02) 8254 3251

Senior Economist Pat Bustamante pat.bustamante@banksa.com.au Senior Economist Jarek Kowcza jarek.kowcza@banksa.com.au 0481 476 436

Economist Jameson Coombs jameson.coombs@banksa.com.au 0401 102 789

The information contained in this report (.the Information.) is provided for, and is only to be used by, persons in Australia. The information may not comply with the laws of another jurisdiction. The Information is general in nature and does not take into account the particular investment objectives or financial situation of any potential reader. It does not constitute, and should not be relied on as, financial or investment advice or recommendations (expressed or implied) and is not an invitation to take up securities or other financial products or services. No decision should be made on the basis of the Information without first seeking expert financial advice. For persons with whom BankSA has a contract to supply Information, the supply of the Information is made under that contract and BankSA's agreed terms of supply apply. BankSA does not represent or guarantee that the Information is accurate or free from errors or omissions and BankSA disclaims any duty of care in relation to the Information and liability for any reliance on investment decisions made using the Information. The Information is subject to change. Terms, conditions and any fees apply to BankSA products and details are available. BankSA or its officers, agents or employees (including persons involved in preparation of the Information) may have financial interests in the markets discussed in the Information. BankSA owns copyright in the information unless otherwise indicated. The Information should not be reproduced, distributed, linked or transmitted without the written consent of BankSA.

Any unauthorized use or dissemination is prohibited. Neither BankSA- A Division of Westpac Banking Corporation ABN 33 007 457 141 AFSL 233714 ACL 233714, nor any of Westpac's subsidiaries or affiliates shall be liable for the message if altered, changed or falsified.